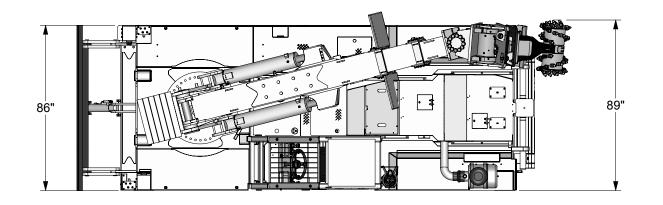
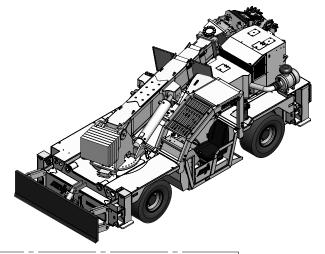
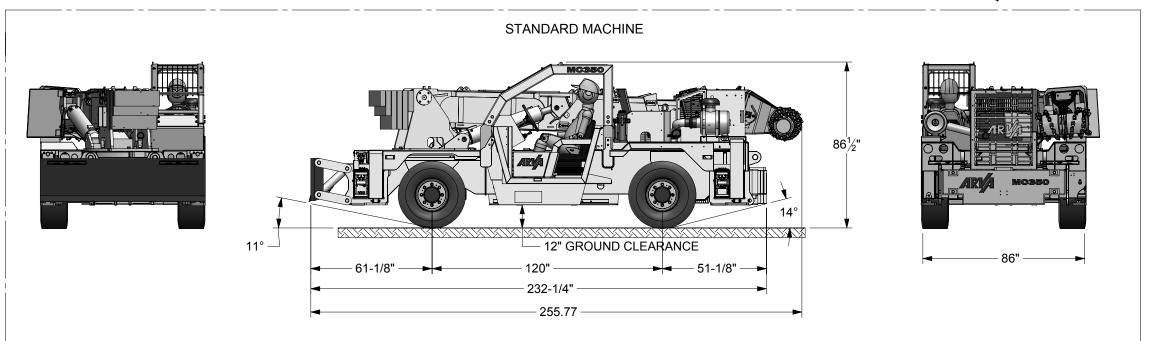
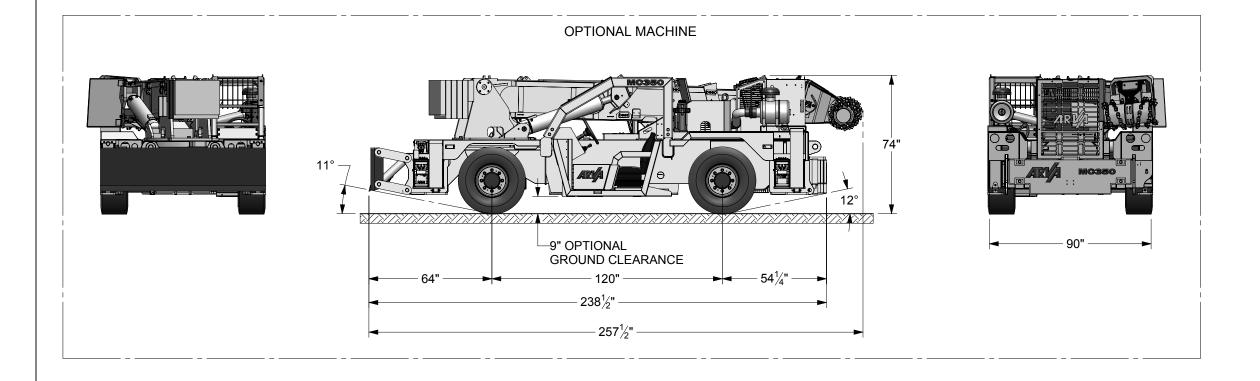
EP1667





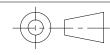




THIS PRINT AND DESIGN IS THE PROPERTY OF ARVA INDUSTRIES IS CONFIDENTIAL AND IS NOT TO BE REPRODUCED WITHOUT OUR PERMISSION AND IS TO BE RETURNED UPON REQUEST

**DIMENSIONS ARE IN INCHES** 

FRACTIONAL DECIMAL .XX ±.025 DECIMAL .XXX ±.010 ANGLES ±1/2°



REMOVE ALL BURRS AND SHARP EDGES

## MC350 SCALER:

BOOM: 3 SECTION, HYDRAULIC 15.2 ft [4.64 m] RETRACTED 24.9 ft [7.58 m] EXTENDED

BOOM ANGLE: + 46 DEGREES, - 11 DEGREES

AXLES: COMER INDUSTRIES WITH INTERNAL WET DISC SERVICE AND PARK

TIRES: TROJAN SOFTCORE, 35x14.50x15

28 PLY

STEERING: TWO WHEEL, FOUR WHEEL AND

CRAB

4 WHEEL DRIVE

ENGINE: CUMMINGS QSB4.5 130 hp, TIER 3

TRANSMISSION: FUNK 6 SPEED FORWARD AND

3 REVERSE

CANOPY: ROPS/FOPS CERTIFIED

CUTTING UNIT: ALPINE ROCKWHEEL D10 OUTPUT SHAFT TORQE: 1850 lbf.ft @ 3000 psi PICK FORCE: 2635 lbf @ 3000 psi OUTPUT SHAFT SPEED: 180 rpm

@ 32 gpm PICK SPEED: 837 ft/min. # OF PICKS (ROCK DRUMS): 56 (0.76"

SHANK) WEIGHT: 936 lb.

ANSUL 20 lb FIRE EXTINGUISHER

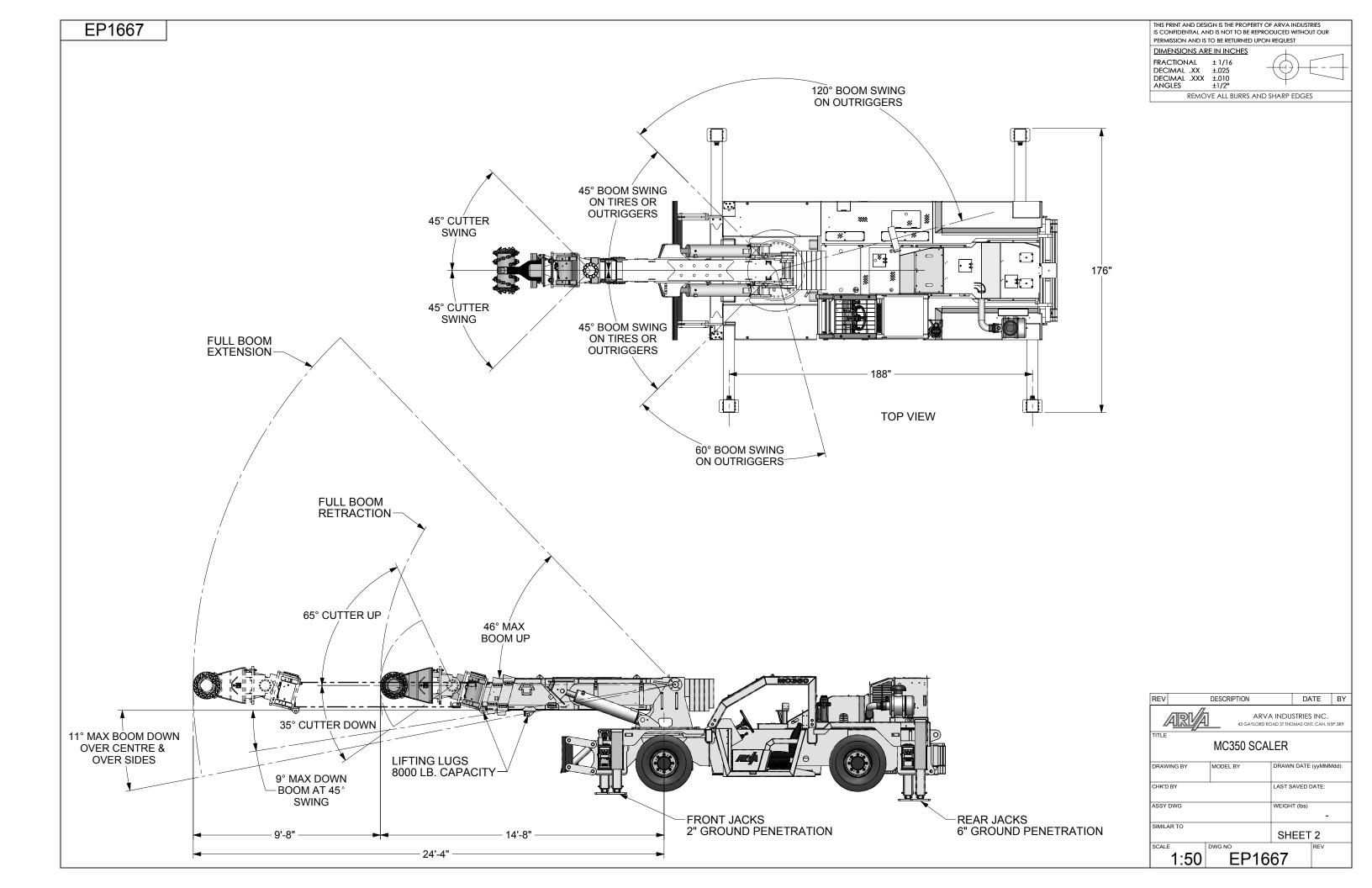
ANSUL A-101 FIRE SUPPRESSION SYSTEM

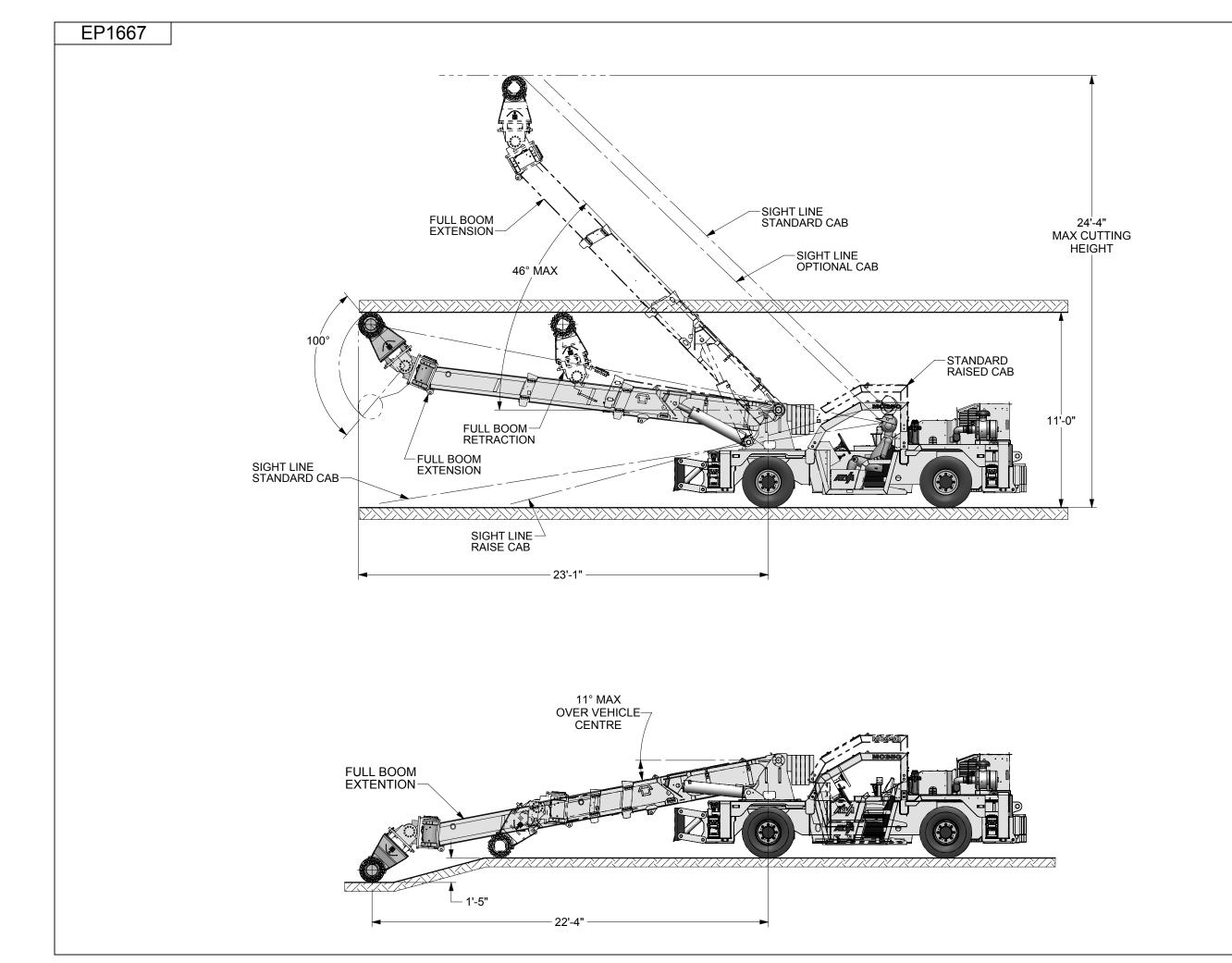
**BACK-UP ALARM** 

FRONT PUSH BLADE

TRAVEL SPEED: 18 km/h (11 mph) FORWARD 18 km/h (11 mph) REVERSE

DESCRIPTION DATE BY ARVA INDUSTRIES INC. 43 GAYLORD ROAD ST THOMAS ONT. CAN. N5P 3R MC350 SCALER DRAWN DATE (yyMMMdd CHK'D BY LAST SAVED DATE: ASSY DWG 40,680 SHEET 1 OF 8 1:50 EP1667





THIS PRINT AND DESIGN IS THE PROPERTY OF ARVA INDUSTRIES IS CONFIDENTIAL AND IS NOT TO BE REPRODUCED WITHOUT OUR PERMISSION AND IS TO BE RETURNED UPON REQUEST

DIMENSIONS ARE IN INCHES

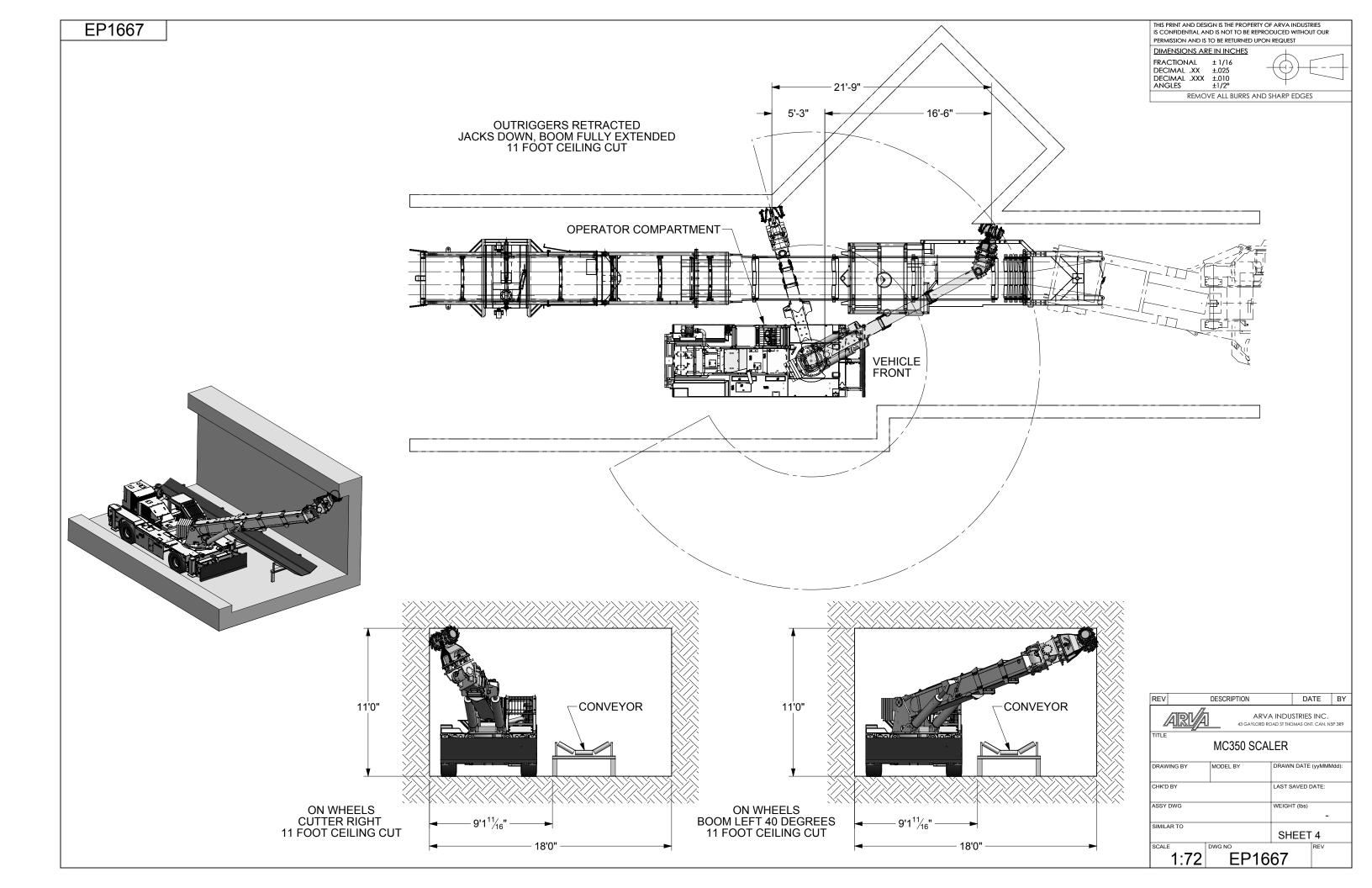
FRACTIONAL ± 1/16
DECIMAL .XX ±.025
DECIMAL .XXX ±.010
ANGLES ±1/2°



DESCRIPTION DATE BY ARVA INDUSTRIES INC.
43 GAYLORD ROAD ST THOMAS ONT. CAN. N5P 3R9 MC350 SCALER DRAWN DATE (yyMMMdd) DRAWING BY CHK'D BY LAST SAVED DATE: ASSY DWG WEIGHT (lbs) SHEET 3

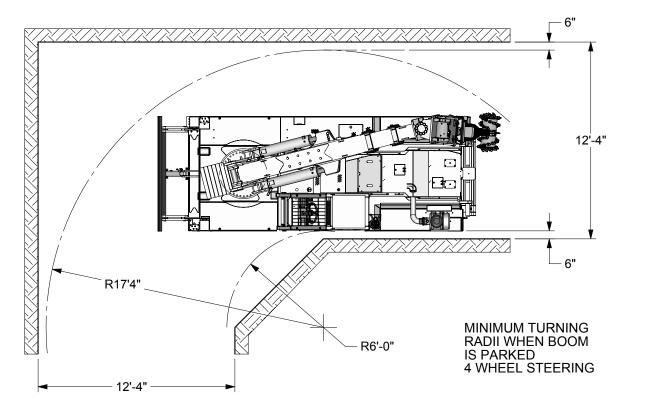
EP1667

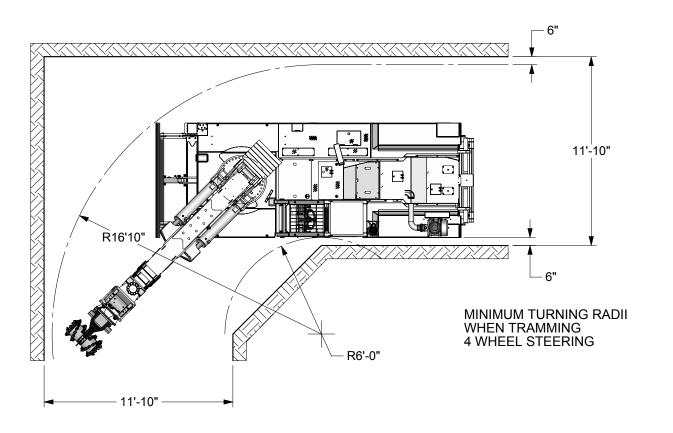
1:60



## EP1667

## STANDARD VEHICLE SHOWN

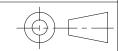




THIS PRINT AND DESIGN IS THE PROPERTY OF ARVA INDUSTRIES IS CONFIDENTIAL AND IS NOT TO BE REPRODUCED WITHOUT OUR PERMISSION AND IS TO BE RETURNED UPON REQUEST

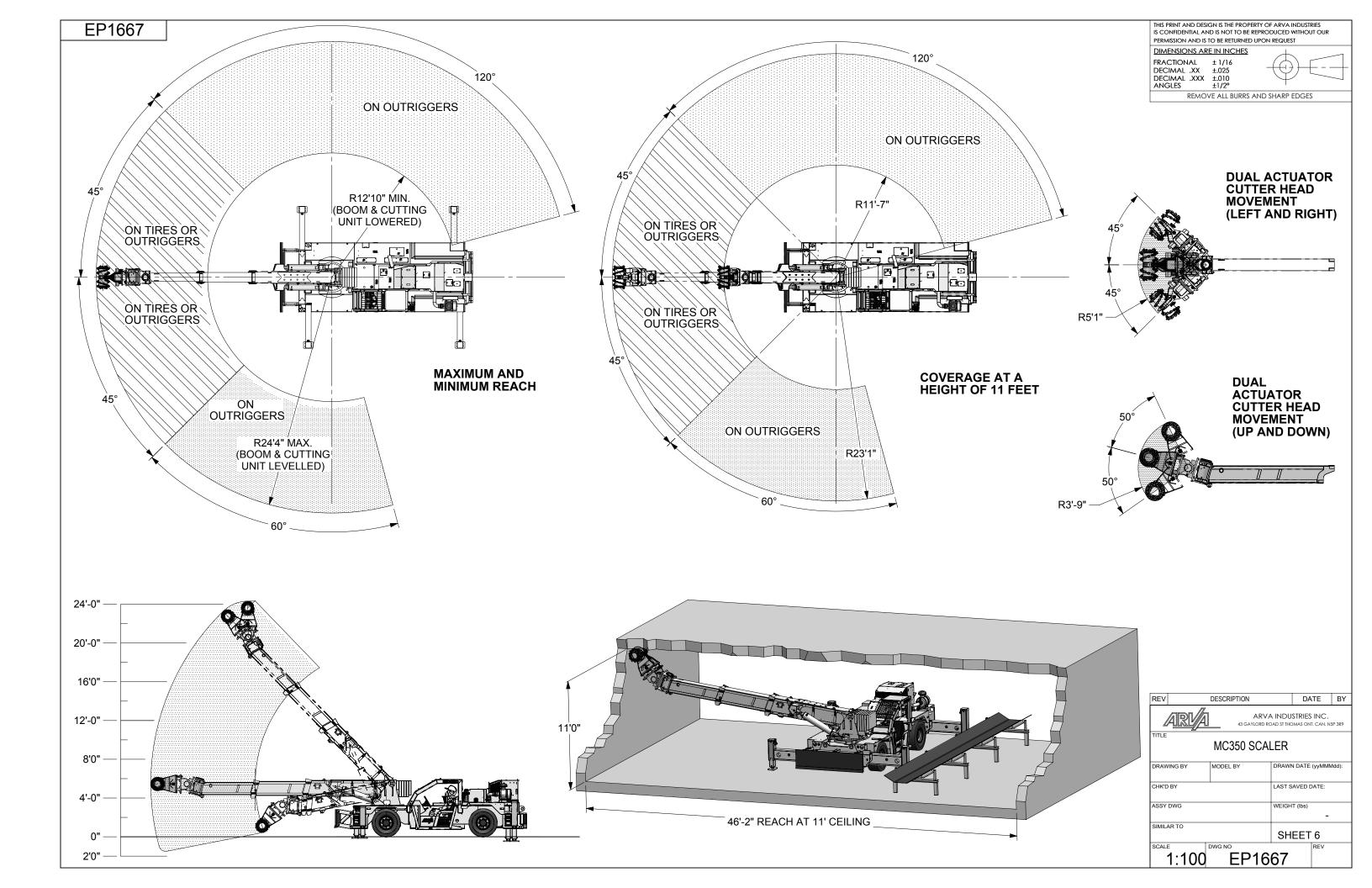
DIMENSIONS ARE IN INCHES

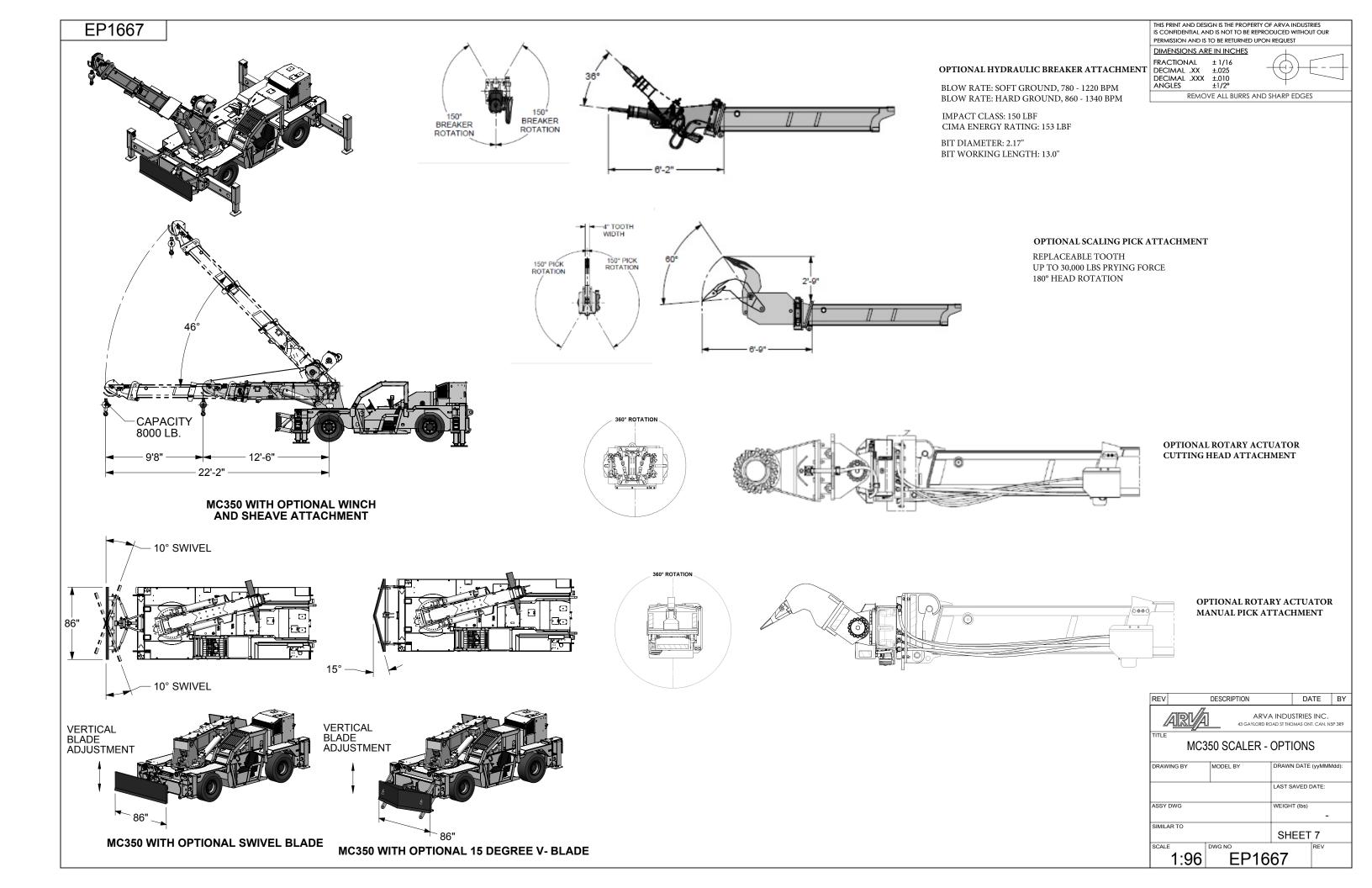
FRACTIONAL ± 1/16
DECIMAL .XX ±.025
DECIMAL .XXX ±.010
ANGLES ±1/2°



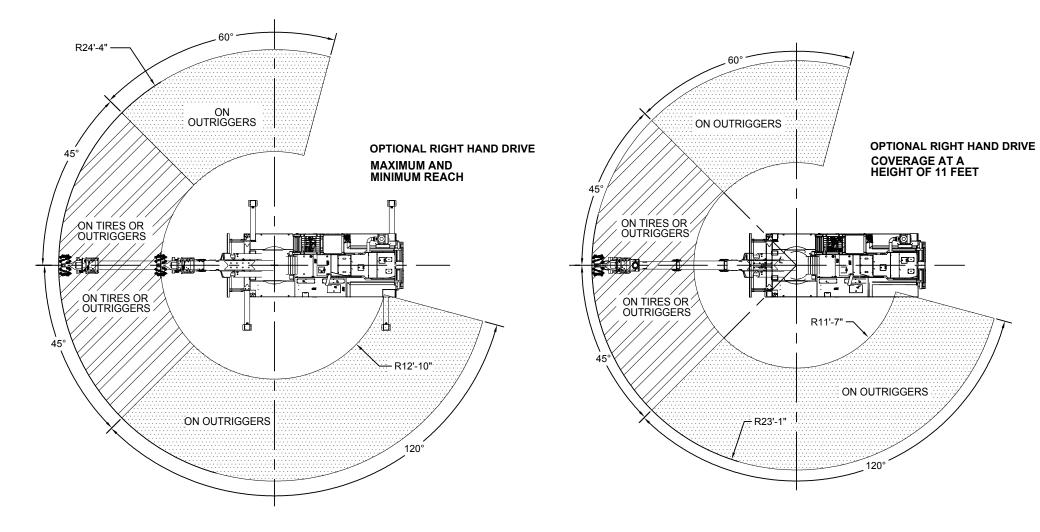
REMOVE ALL BURRS AND SHARP EDGES

REV	DESCRIPTION			DATE	BY				
		A INDUSTRIES INC. DAD ST THOMAS ONT. CAN. N5P 3R9							
MC350 SCALER									
DRAW	RC	MODEL BY	DRAWN DATE (yyMMMdd):						
CHK'D	BY	LAST SAVED DATE:							
ASSY	DWG	WEIGHT (lbs)							
SIMILA	AR TO	SHEET 5							
SCALE	1:72 EP1667								





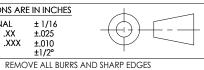
EP1667



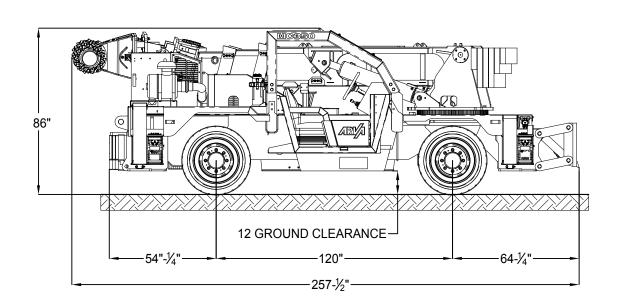
THIS PRINT AND DESIGN IS THE PROPERTY OF ARVA INDUSTRIES IS CONFIDENTIAL AND IS NOT TO BE REPRODUCED WITHOUT OUR PERMISSION AND IS TO BE RETURNED UPON REQUEST

DIMENSIONS ARE IN INCHES

FRACTIONAL ± 1/16
DECIMAL .XX ±.025
DECIMAL .XXX ±.010
ANGLES ±1/2°



89



REV		DATE	BY						
ARVA INDUSTRIES INC. 43 GAYLORD ROAD ST THOMAS ONT. CAN. NSP 3R9									
MC350 SCALER									
DRAW	ING BY	M.G.S.		N DATE (yyMMMdd): 2015-06-24					
CHK'D	BY	LAST SAVED DATE: 2015-08-17							
ASSY	DWG Q	WEIGHT (lbs)							
SIMILA	AR TO	SHEET 8							
SCALE	-	EP1667 P7							